music dictionary: musical symbols

home products.. services.. events.. resources.. useful links.. information.. about us.. world news.. related sites.. site map search comments?

dictionary 1-9 A B C D E F G H I J K L M N O P Q R S T U V W X Y Z symbols composers

If any detail is incorrect or incomplete please advise us, using our dictionary amendment form.




If you would like to support our work writing and maintaining the teaching resources on this site please click on the donate button and follow the online instructions - thank you for your contribution.

We have prepared a printable version of this web page in pdf format: Musical Symbols - print or save locally.

We have included symbols that might be found on a musical score, including a number that are not strictly musical (i.e. copyright symbol, etc.)


0,1,2,3,4,5,6,7,8,9,etc.	see 1-9 reference below
I,II,III,IV,V,VI,VII,VIII,i,ii,iii,iv,v,vi,viii	• 1-9
	staff, stave or pentagram: a framework of five lines on which musical notation is written such that the higher the note-sign on the staff the higher its pitch
2 2 3	system: notation of a line of music including all the parts and voices involved, presented in a group of two or more staves which are joined together on the left hand side by a vertical bar (called a systemic barline) and a brace (the brace is not shown in this image)
₹	barline: a vertical line (or lines) drawn across a staff (or if there are many lines, across a number of staves) to mark off measures (or bars) of a particular length, i.e. containing a number of notes and/or rests whose total time value is given by the time signature
	bars & bar lines
	dashed, dotted or auxiliary barline: used to mark divisions within a bar (measure), i.e. between two solid barlines, or to show that the barline is not necessarily marking periodic agogic accents in the music (as where unbarred polyphonic music is edited with barlines, or the work employs mixed metres)
	music start: barline placed at the beginning of a section of a piece of



	Religious Services' which marks middle C as being on the second space from the top of four. The clef is equivalent to an octave G clef called the tenor G clef where that space would be occupied by a C one octave above middle C but the note sounds one octave lower [image provided by Dick Adams]				
2 de la companya della companya della companya della companya de la companya della companya dell	G-clef ottava alta				
	octave clefs				
2	G-clef ottava bassa				
	octave clefs				
ှံ း	F-clef ottava alta				
プ	octave clefs				
9 :	F-clef ottava bassa				
8	octave clefs				
П	alternative percussion clef, indefinite pitch clef or neutral clef				
Ц	percussion or indefinite pitch clef				
Signature Notes Notes Time Treble Clef Signature (G Clef) (Meter)	the main elements of a musical score				
	common time: equivalent to a time signature of 4/4, namely four crotchets (quarter notes) to a bar (measure)				
	common time, alla breve/cut time, alla cappella time				
	alla breve: also called 'cut time' or 'alla cappella time'; marked with a large C with a vertical line through it, used for quick duple time in which the minim or half note is given one beat instead of two. (occasionally written with two parallel vertical lines through a large C)				







anatomy of a note, a single sound of a particular pitch and length which is notated with a symbol made up of a notehead (in all cases), a stem (in some cases) and a flag (in some cases), and which with notes bearing flags are grouped together using a beam

in music for stringed instrument, a single pitch to be played on two different strings, each appropriately fingered. A similar notation might



also be found in a short score where two parts are being notated on a single line as a unison, in which case the upward stem will be of the higher or first part and the downward stem will be of the lower or second part.



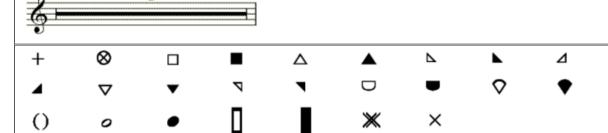


sprechgesang: speech-song, a term used by Arnold Schönberg (1874-1951) to describe a voice delivery midway between song and speech, although he preferred the terms sprechstimme speaking voice (which was used by Humperdinck in Königskinder [1910]), sprechmelodic (speech melody) or rezitation (recitation)

					l l			
Note Signumber et to 1 semibr	equal	English	American	Italian	French	German	Spanish	Catalan
IIOII	1/2	breve or brevis	double-whole note	breve	carrée or brevis or double-ronde (meaning square)	Doppeltakt(note) or Brevis	cuadrada or breve or doble redonda	quadrada (f.) or breu (f.)
0	1	semibreve	whole note	semibreve	semi-brève or ronde (meaning round)	ganze Takt(note)	redonda or semibreve	rodona (f.)
	2	minim	half note	minima or bianca	blanche (meaning white)	Halbe(note) or halbe Takt(note)	blanca or mínima	blanca (f.)
ا	4	crotchet	quarter note	semiminima or nera	noire (meaning black)	Viertel(note)	negra	negra (f.)
•	8	quaver	eighth note	croma	croche (meaning hook)	Achtel(note)	corchea or croma	corxera (f.)
	16	semiquaver	sixteenth note	semicroma	double croche	Sechzehntel(note)	semicorchea	semicorxera

,	A								(meaning double ho	ok)				(f.))
		32	demis	emiquaver	thirty	-second note	biscroma		triple croche (meaning triple hoo	k)	Zweiunddreissigstel(note)		fusa	fus	sa (f.)
	TIME.	64	hemid	emisemiquaver	sixty-	fourth note	semibiscroma		quadruple croche (meaning quadruple hook))	Vierundsechzigstel(note)		semifus	a ser	mifusa (f.)
	ana_	128	or	emidemisemiquaver nemidemisemiquaver	one h note	undred and twenty-eighth	centoventottavo (nota)		cent-vingt-huitième or quintuple croche		Hundertundachtundzwanzigstel(note)	garrapat or cuartifus		
nu	mber e	est equal breve	to 1	English		American	Italian	Fre	ench	Germ	an	Spani	sh	Catalan	ı
	<u>=</u>		1/2	breve rest		double-whole rest	pausa di breve	or pai or	use de brève	doppe		silenc cuadr or pausa cuadr or silenc breve or pausa breve	ada a de ada io de	doble pa or pausa d quadrad	
	=		1	semibreve rest		whole rest	pausa di semibreve	paı	use	ganze	e Pause	silenc redon or pausa redon or silenc semib or pausa semib	da de da io de oreve	pausa (for pausa d	f.) de rodona
	<u>=</u>		2	minim rest		half rest	pausa di minima	deı	mi-pause	halbe	Pause	media or silence blance or pausa blance	a de	mitja pa or pausa d (f.)	ausa (f.) de blanca
=======================================	or	<u>+</u>	4	crotchet rest		quarter rest	pausa di semiminima	sou	upir	Vierte		silenc negra or pausa negra	ı de	quart de (m.) or pausa d (f.)	

							or silencio de semiminima or pausa de semiminima	
<u> </u>	8	quaver rest	eighth rest	pausa di croma	demi-soupir	Achtelpause	silencio de corchea or pausa de corchea	vuitè de pausa (m.) or pausa de corxera (f.)
	16	semiquaver rest	sixteenth rest	pausa di semicroma	quart de soupir	Sechzehntelpause	silencio de semicorchea or pausa de semicorchea	setzè de pausa (m.) or pausa de semicorxera (f.)
- 57 - 57 	32	demisemiquaver rest	thirty-second rest	pausa di biscroma	huitième de soupir	Zweiunddreißigstelpause	silencio de fusa or pausa de fusa	trenta-dosè de pausa (m.) or pausa de fusa (f.)
#	64	hemidemisemiquaver rest	sixty-fourth rest	pausa di semibiscroma	seizième de soupir	Vierundsechzigstelpause	silencio de semifusa or pausa de semifusa	seixanta-quatrè de pausa (m.) or pausa de semifusa (f.)
### ### ##############################	128	semihemidemisemiquaver rest	one hundred and twenty- eighth rest	pausa di centoventottavo	cent-vingt-huitième de soupir	Hundertundachtundzwanzigstelpause	silencio de garrapatea or pausa de garrapatea	



multi-rest or multiple measure rest: where a number of bars contain only rests, in instrumental parts (and sometimes in scores), the bars are 'collected' together and shown as a single bar contain a rest together with the number of consecutive bars given by a large number placed centrally above the staff over the single bar

various note heads listed left to right:

top row: plus, circle x, square white, square black, triangle up white, triangle up black, triangle left up white, triangle left up black, triangle right up white

middle row: triangle right up black, triangle down white, triangle down black, triangle right down white, triangle right down black, moon white, moon black, triangle-round down white, triangle-round down black

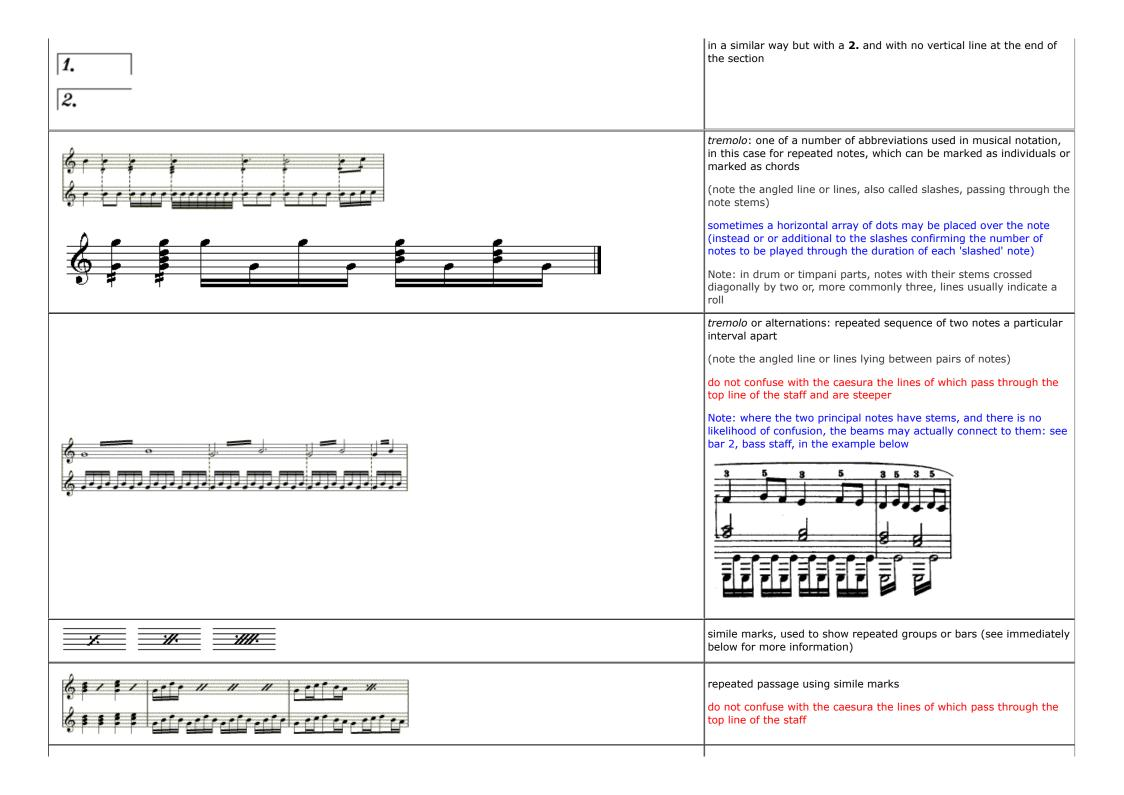
bottom row: parenthesis, white, black, cluster white, cluster black, croix, \boldsymbol{x}

certain note heads have specific meaning, for example:

diamond: special playing modes or notes such as: half-valve, tablature for string harmonics, falsetto voice, silent depression of keys, held keys

X: indeterminate pitches, spoken voice and unvoiced sounds, release

	of certain held notes, noises, round pierced by stems: sounds of air blown through an instrument vertical arrow: highest or lowest pitches possible on an instrument triangular: for triangles
X	as a notehead: indeterminate pitches, spoken voice and unvoiced sounds, release of certain held notes, noises, in jazz notation for wind instruments or string instruments, a 'ghost note' is indicated by using an 'x' for the notehead rather than the
	usual oval. A ghost note is one that is to be played less strongly than the notes around it, the effect is also called 'anti-accent'
H	hauptstimme, (German) principal part or voice
N	nebenstimme, (German) subsiduary or secondary voice or line
8va	ottava alta, play notes under this sign one octave higher than written if used with the treble clef, or an octave lower than written if used with the bass clef [entry amended by Steven Sherrill]
8vb ———	ottava bassa, play notes under this sign one octave lower than written (used more commonly in the notation of popular music and jazz) [entry corrected by Charles Whitman]
15ma	quindicesima alta, play notes under this sign two octaves higher than written if used with the treble clef, on two octaves lower than written if used with the bass clef [entry suggested by Charles Whitman]
15mb	quindicesima bassa, play notes under this sign two octaves lower than written (used more commonly in the notation of popular music and jazz) [entry suggested by Charles Whitman]
 :	the barline that marks the beginning of a passage that is to be repeated, also called 'open repeat', 'begin-repeat' or 'repeat start'
:	the barline that marks the end of a passage that is to be repeated, also called 'close repeat', 'end-repeat' or 'repeat end'
	repeat: the 'repetition' signs indicates that a section of a piece of music is to be played a second time - where this is the first section of the piece the left hand sign may be absent - however, where the repeat is of a later section, the left and right hand signs mark the extent of the section
	repeated sections
	an example of volta brackets, also called 'first ending' and 'second ending': in this case, a section performed only the first time it is reached otherwise the performer plays a later section usually marked



	repeated bars using simile marks
D.C.	(Italian: from the beginning) an abbreviation of <i>da capo</i> , indicating that the player should start from or go back to the beginning of the piece of music
%	the sign or segno (Italian: sign)
D.S.	(Italian: from the sign) an abbreviation of <i>dal segno</i> , term indicating a place from which a section of a piece is to be played, that place marked with a <i>segno</i>
9 %	dal segno, D.S. (abbrev.): (Italian) from the sign
	da capo
D.C. al Fine	(Italian: from the beginning to the end) an abbreviation of <i>da capo al fine</i> , indicating that the player should go back to the beginning and then end at the <i>fine</i> mark
Fine	(Italian: the end) a term placed where a piece or a section of a piece of music is to end
Ф	used with an instruction such as <i>al Coda</i> or 'to coda', this sign marks the beginning of coda itself: a circle or oval with a cross inside it (corrected by Kim Krenzer)
	fermata (It.), Fermate (Ger.): a musical symbol placed over a note or rest to be extended beyond its normal duration, and occasionally printed above rests or barlines, indicating a pause of indefinite duration. The word lunga (Shortened form of the Italian lunga pausa, meaning "long pause") is sometimes added above a fermata to indicate a longer duration. Some modern composers (including Francis Poulenc, Krzysztof Penderecki, and Luigi Nono) have expanded the symbol's usage to indicate approximate duration, incorporating fermatas of different sizes, square- and triangle-shaped fermatas, and so on, to indicate holds of different lengths. (see http://en.wikipedia.org/wiki/Fermata)
	caesura (sing.), caesurae (pl.), fetura, 'tramlines', or 'railroad tracks: usually placed on or above the top line of a staff or stave (not to be confused with the 'simile' mark). A term derived from poetry, caesura is a silent pause somewhere in the middle of a piece of music
<	crescendo: (Italian, literally 'growing') increasingly louder
	crescendo from silence: starting from silence, the note should become increasingly louder [information provided by Adam Glynn]
	decrescendo, decresciuto, diminuendo: (Italian) increasingly softer
	swell, closed hairpins (over a phrase) or closed accent (over a single note): to increase volume and then die away in the duration of a

single note or short phrase also called *messa di voce* (Italian) or *mise de voix* (French)

in Rossini, the typical markings of the 'closed accent' and the 'closed hairpins' appear frequently but they were also commonly used by his contemporaries. They signify, in the case of the 'closed accent', a more marked and longer accent than the norm; in the case of the 'closed crescendo', a *crescendo* that ends abruptly in a *sforzato* emphasis; in the case of the 'closed diminuendo', a *sforzato* that immediately trails off into a *diminuendo*

in nineteenth-century German non-vocal music the < > sign can represent a stress or accent as opposed to a *crescendo* followed by a *decrescendo* music. In such a case, the marking apparently indicates a kind of "warm", not too powerful, accent with implication of vibrato where appropriate
[suggested by Ron Evans]

doble bemoll,

disminució de dos semitons

notation	English	French	German	Italian	Spanish	Catalan
×	double sharp	double dièse	Doppelkreuz	doppio diesis	· '	doble diesi, elevació de dos semitons
#	sharp	dièse	Kreuz	diesis	sostenido, elevación de un semitono	diesi, sostingut
4	natural, natural sign	bécarre, naturel	Auflösungszeichen, Quadrat	bequadro	becuadro	becaire
Ь	flat	bémol	В, Ве	bemolle	1 '	bemoll, disminució d□un semitò

doppio bemolle

doble bemol,

bajada de dos semitonos

A note about notating accidentals in ornaments: if any of the auxiliary notes in an ornament include accidentals, for instance a C sharp in the key of G major, this is shown by writing an accidental, in this case a sharp sign, above or below the ornament sign. In the case of an F natural in the key of G major, the sign would be a natural. The convention is that if the inflection applies to a note lying above the principal note then the accidental is written above the sign for the ornament and if the inflected auxiliary note lies below the principal note, the acidental sign also lies below the sign for the ornament. Obviously, if the principal note itself is inflected then the accidental is placed to the immediate left of the note head and not with the sign for the ornament


double flat

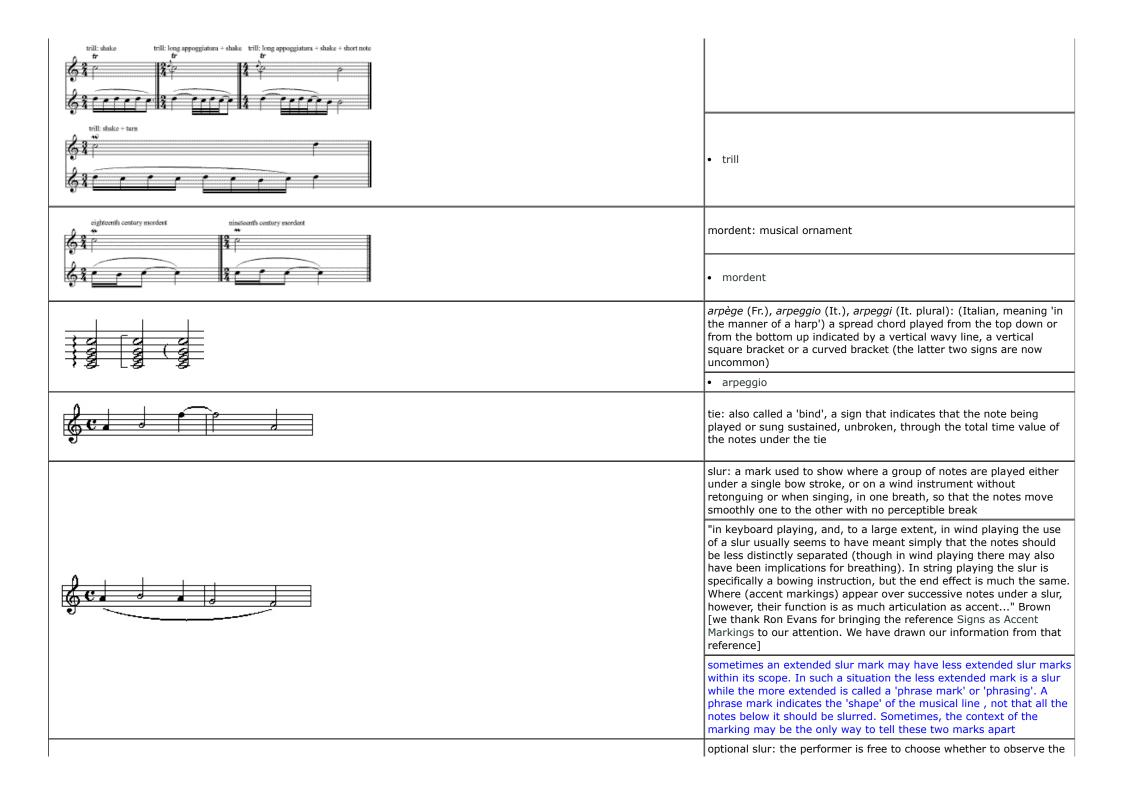
double bémol

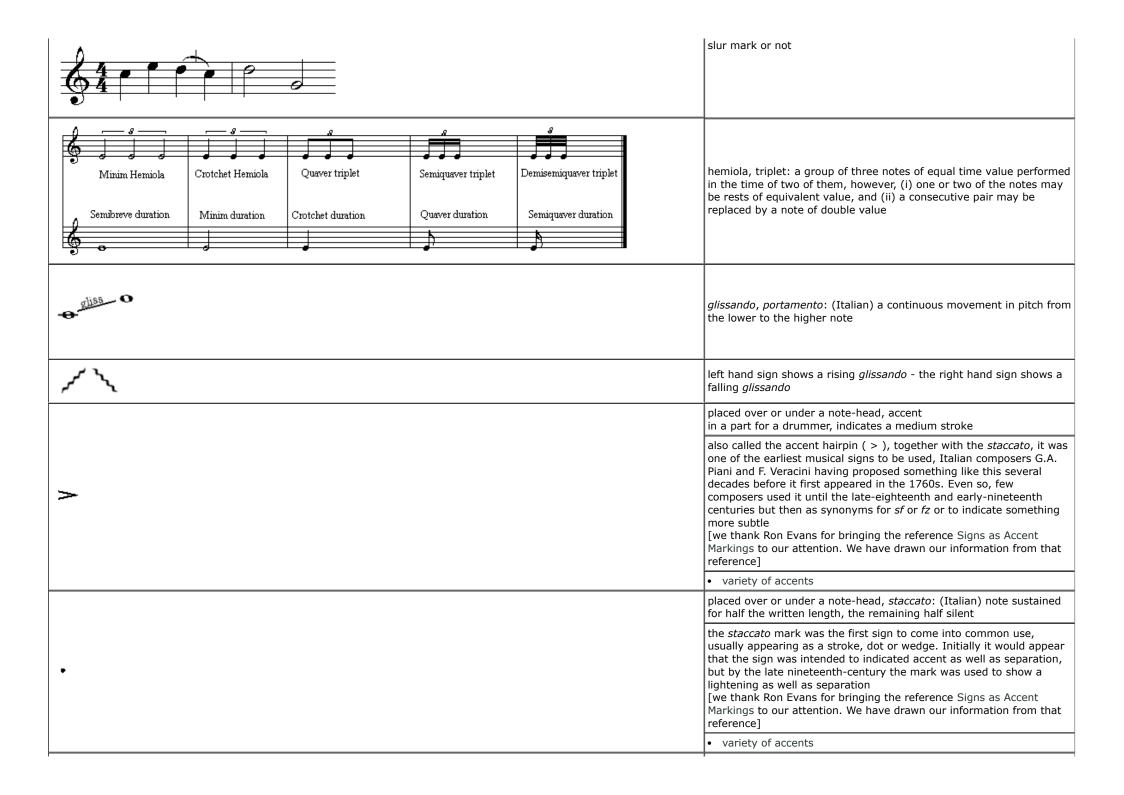
Doppel-B, Doppel-Be

坤	a double accidental that completely cancels the effect of a double sharp or double flat sign
中	a double accidental that restores a double flatted note to a single flatted note (and sometimes to change a sharp to a flat)
与	a double accidental that restores a double sharped note to a single sharped note (and sometimes to change a flat to a sharp)
\frac{1}{2}	microtonal 'flat up' sign
P	microtonal 'flat down' sign

4		microtonal 'natural up' sign
ţ		microtonal 'natural down' sign
#		microtonal 'sharp up' sign
#		microtonal 'sharp down' sign
	ns (there are other sign conventions)	
#	3/4 tone flat	
4	1/4 tone flat	
‡	1/4 tone sharp	
#	3/4 tone sharp	
4		quarter tone sharp sign, a sign to show that a note should be raised one quarter tone in pitch
4		quarter tone flat sign, a sign to show that a note should be lowered one quarter tone in pitch
		Bach's own table of ornaments. The use of ornament symbols was never standardised. Please refer to Chapter 23 - Music Theory Online for more information on the use of and notation of 18th-century ornaments







•	placed after a note, a dot indicates that the note is to be held longer - for details see 'dot' in the music dictionary
,	placed over or under the note-head, <i>staccatissimo</i> : (Italian) note sustained for quarter the written length, the remaining three-quarters silent - also called a 'wedge'
	variety of accents
	placed above or below the note-head, <i>marcato</i> : (Italian) marking, marked, accented
V	in a part for a drummer, marcato denotes a heavy stroke
	variety of accents
Α	placed above or below the note-head, marcato/staccato or staccato duro: (Italian) more forceful marking, more forcefully accented
	variety of accents
÷	placed above or below the note-head, accented staccato
	variety of accents
^	the caret, when used as an accent or stress mark, also called <i>le petit chapeau</i> . In the eighteenth-century this mark was used to denote expressive stress and for such purpose the sign continued to be used into the nineteenth-century. There is good evidence that in terms of its strength <i>le petit chapeau</i> lies between the light + and the heavier <i>sf</i> and <i>sfz</i> . By the middle of the nineteenth-century <i>le petit chapeau</i> was used synonymously with > or even to indicate a somewhat heavier stress than > [we thank Ron Evans for bringing the reference Signs as Accent Markings to our attention. We have drawn our information from that reference]
Violini Viole Violoncelli e Contrabbassi	small triangle lying above or below the note-head, stongly accented then immediate <i>diminuendo</i> [Rossini example (Overture to <i>Il Signor Bruschino</i>) supplied by David Bellugi]
_	placed above or below the note-head, tenuto: (Italian) note held to its written length, i.e. not detached
	in a part for a drummer, the tenuto indicates a light stroke
	variety of accents
	the horizontal line (\square) sign, with or without a dot above or below

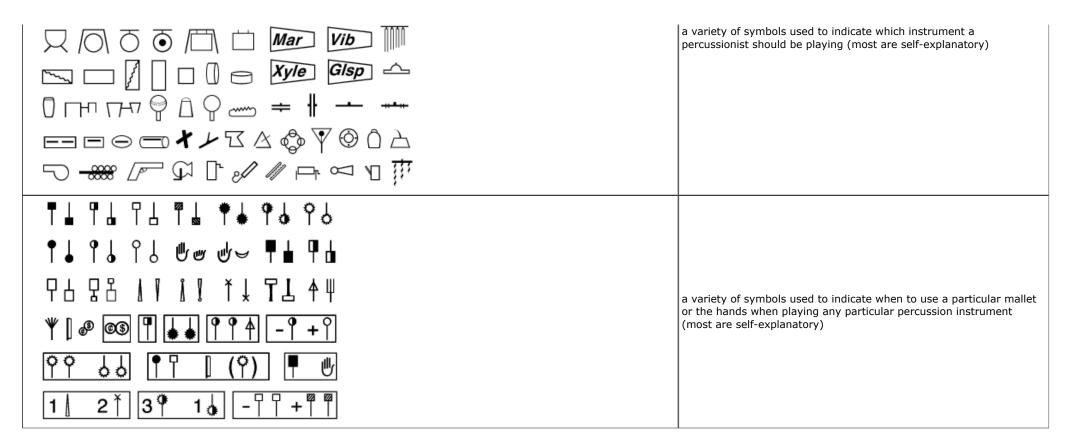
	the line, was rarely used before the mid-nineteenth-century although some earlier instruction books refer to its use. Without a dot, the horizontal line mark in piano music indicates that the " keys must be struck with more than the usual emphasis, and the notes must be held for almost more than their usual value" (Czerny). Most nineteenth-century commentators follow this definition, with Wagner suggesting, where applicable, the use of a discrete vibrato [we thank Ron Evans for bringing the reference Signs as Accent Markings to our attention. We have drawn our information from that reference]
<u>.</u>	placed above or below the note-head, <i>louré</i> : in string playing the bow motion is <i>legato</i> , but with slight separation of the notes. It is performed with several notes in one bow direction, each note receiving a gentle \square push \square to separate it
	variety of accents
Δ	placed above or below the note head, <i>martellato</i> : (Italian) strongly marked, hammered
	variety of accents
п	on a bowed instrument: down-bow, as when the bow, held below the hand, is pulled across the string on a member of the violin family, or conversely, as when the bow, held above the hand, is pushed across the string on a member of the viol family; the reverse manoeuvre is called the 'up-bow' on the guitar: down-stroke, the string is plucked with the hand moving downwards
V	on a bowed instrument: up-bow, as when the bow, held below the hand, is pushed across the string on a member of the violin family, or conversely, as when the bow, held above the hand, is pulled across the string on a member of the viol family; the reverse manoeuvre is called 'down-bow'
	on the guitar: up-stroke, the string is plucked with the hand moving upwards
	in string parts: written over or under the note-head, meaning: play a natural harmonic
0	referring to percussion notation the Percussion Information Homepage - Problems page author writes: "one very annoying side effect of different setups, is the fact the most method books that indicate which hand to use for a certain passage, are difficult to use for players who are learning the other way! So, my advice to publishers and writers: Never indicate hands. And if you have to, use symbols like an open and closed small circle or square above the notes. In that way we just have to change the definition of the symbols and explain that to the student. But it is very unnatural to have to play a note with your L-hand when there is a big R above or below it. Especially when these very letters mean the same hands in another language!"
	in string parts: written over or under the note-head, meaning: play a natural harmonic.

\Diamond	Note: the position of the diamond-shaped notehead indicates where the finger in placed, and not the sounding note. If the sounding note is also given it would be placed above the diamond-shaped notehead, in cue size and in parentheses. See also 'artificial harmonics'			
	for string parts: snap <i>pizzicato</i>			
	for string parts: use the mute			
II.	for string parts: written under a note to indicate the string to be used (in this case string number 2)			
	in string parts: written in combination with <i>pizz.</i> over or under the note-head, meaning: play a left hand <i>pizzicato</i>		under the	
	applied to chord natinterval	applied to chord names or numbers: A, Aug. or ⁺ : an augmented interval		
	in percussion parts: a dead stroke, achieved by holding the mallet on the instrument after the attack to dampen the vibration. Dead strokes are commonly notated with a plus sign (+) over the note. Ringing notes in a passage with dead strokes can be indicated with a circle (o) over them; this is not necessary but can help to clarify. □D.S.□ or staccato dots are other common indications for dead stroke. These notations are not standard and should be explained at the top of the score and part in early music, particularly that for wind-instruments: the 'plus' sign indicates a musical ornament, usually a trill • Trills in French horn parts: a '+' above notes to be stopped, followed by a 'o' above notes that are open			
+				
				lowed by a
	for longer stopped passages the word is just written out:			
	English	stopped	open	
	German	gestopft	offen]
	Italian	chiuso	aperto	_
	French	bouché	ouvert	
o	applied to chord names or numbers: d , dim . or ^o : a diminished interval			
ø	applied to chord names or numbers: a half-diminished interval			
Δ	applied to chord names or numbers: indicates a triad, for example the notes \mathbf{G} , \mathbf{B} , \mathbf{D} . $\mathbf{G} \mathbf{\Delta} 7$ means a G major 7th chord. While Δ is usually not needed with the triad chord, with the 7th chord it indicates that the complete triad should be included in the 7th chord			
-	applied to chord names or numbers: indicates a minor triad, for			

	example the notes C , Eb , G . C-7 means a C minor 7th chord		
	for wind parts: double tongue		
$\overline{}$	for wind parts: triple tongue		
Flutania	flutter tonguing, flatterzunge (German), trémolo dental (French), trémolo en roulant la langue (French): extremely rapid, tonguedarticulation on a wind instrument		
A	use the fingernails		
Ф	damp		
⊕	damp all		
Pa - ro - le	extension: a horizontal line placed immediately to the right of a lyric syllable, to show that a syllable must be held during the following note or notes		
,	breath mark: a mark placed above the stave where the composer requests that the performer break the musical line and breathe, so producing the desired phrase shape		
J = 60	metronome mark: an indication of the speed at which a piece is to be played, in this case 60 crotchet (quarter notes) per minute		
	metronome marks		
J. = 🐧	the historical convention: the duration of the note symbol on the left (as applied in the section to follow) is the same as the duration of the note symbol on the right (as applied in the section just finished) i.e. new time value = old time value		
	However, today it is more common to read this the other way round, i.e. old time value = new time value		
	Fortunately, context tends to make clear which convention the editor, arranger or composer is following		
Pad.	sustain pedal on or engage (sustain) pedal: two versions of the symbol indicating when the sustaining pedal is to be depressed [lower symbol supplied by Mark Crosby] Joseph Banowetz, in his book The Pianist's Guide to Pedaling, writes		
8	that these symbols were in use from the late eighteenth century to the early twentieth		
❤	sustain pedal off or release (sustain pedal): a symbol indicating when		

	the sustaining pedal is to be released Joseph Banowetz, in his book The Pianist's Guide to Pedaling, writes that this symbol was in use from the late eighteenth century to the early twentieth		
	half pedal mark, also called variable pedal mark		
	"The use of half pedal and flutter pedal is very effective in creating a variety of tonal colours. The pedal remember is a colouring device, it is not a sustaining device. People learn it as a sustain device and most teachers do not teach that it is used to give shades and colours to your tonal palette. Just like an artist has a variety of shades of reds, blues and yellows, a pianist can use the pedal to create these tones. Now this only works on an acoustic piano, not a digital keyboard because the digital instrument even if it is slightly depressed tells the computer to "sustain notes". Half and flutter pedal can only be done on a real instrument. By lifting up the dampers a touch part of the string vibrates, or possibly 2 out of the 3 strings in the upper register and 1 out of 2 strings vibrate and sustains in the middle. This type of pedaling is very effective for all music! I tend to flutter pedal a lot in scale and running passages. I would never hold the pedal down because the sound would blur, but using half pedal catches some tones and allows for a touch of harmonic colour while maintaining clarity in the passage work." [Source provided by Charles Whiman: answers.yahoo.com]		
	sustain pedal on and sustain pedal off marking: the pedal is depressed at the Ped. mark and kept pressed down until the right hand vertical line, unless a half pedal or variable pedal mark (an inverted V) appears between the two vertical lines		
\$ c	sustain pedal on and sustain pedal off marking: the pedal is depressed at the left vertical line and kept pressed down until the right hand vertical line, unless a half pedal or variable pedal mark (an inverted V) appears between the two vertical lines		
	releases of pedal with time between release and depression (reading from left: depress - hold down - release - time without pedal - depress - hold down - release - time without pedal - depress - hold down - release)		
	slow release of pedal over a period of time shown by the sloping line (reading from left: depress - hold down - slow release)		
h	flutter pedal, a constant up and down motion between two parts of the damper pedal mechanism such as quarter to half depth		
	sustain pedal on and sustain pedal off marking		
Sost. Ped.	a direction to use the sostentuo pedal (the middle pedal on a piano) which acts as a selective damper pedal by sustaining specifically chosen notes: the pedal is depressed where the text instruction is placed and held until the right hand vertical line		
	sustain pedal marking from a 1945 edition of 'The Raindrop' Prelude by Chopin. Composed between 1836 and 1839, published in 1839 and dedicated		

	to Camille Pleyel, its nickname <i>Raindrop</i> was provided by Hans von Bulow.
	[image provided by Matthew B. Woodward]
۸	part played on an organ pedal-board - use the toe (to indicate that the right foot should be used, symbols are written above the staff; to indicate that the left foot should be used, symbols are written below the staff)
U	part played on an organ-pedal-board - use the heel (to indicate that the right foot should be used, symbols are written above the staff; to indicate that the left foot should be used, symbols are written below the staff)
₹	part played on an organ pedal-board - indicate a change of toe and heel, the 2 symbols are placed next to each other, with a slur above or below them (to indicate that the right foot should be used, symbols are written above the staff; to indicate that the left foot should be used, symbols are written below the staff)
♣	part played on an organ-pedal-board - indicate a change of foot, the 2 symbols are placed above and below the notes
©	symbol that means 'copyright' (not strictly a musical symbol, but frequently found on a musical score)
§	symbol called <i>guida</i> (Italian) or <i>presa</i> (Italian) employed to show in a canon or fugue the entry points of other parts, the start of the subject or antecedent, and so on
•	symbol called <i>custos</i> (Latin), <i>Wachte</i> (German), <i>guida</i> (Italian), <i>guidon</i> (French) or 'direct', placed at the end of a line to indicate the pitch of the first note on the next line



top 🛦

URL: http://www.dolmetsch.com/musicalsymbols.htm

last modified: 10 Aug 2020

© Dolmetsch Organisation 2000 - 2013